London Ethereum Meetup



swarm and web3

9th June 2016 Viktor Trón

A brief history of: Web Hosting and Incentivisation

Web 1.0

- Start a web server
- Upload content
- 1. Content is unpopular
 - pay costs of maintaining webserver
- 2. Content becomes popular
 - bandwidth costs skyrocket
 - server crashes / goes offline

...but at least you owned your own content.

A brief history of: Web Hosting and Incentivisation

Web 2.0

- Upload content to the 'cloud'
 - cheap/free
 - scalable

But...

- Content owned by the service providers
- All users are tracked and spied on; providers profit off the data.
- Centralised control: surveillance and censorship.

A brief history of: Web Hosting and Incentivisation

Peer to Peer Networks eg. Bittorrent

- Content is distributed among peers
- Distribution scales automatically
- Hashing ensures data integrity
- No central point of failure / no servers

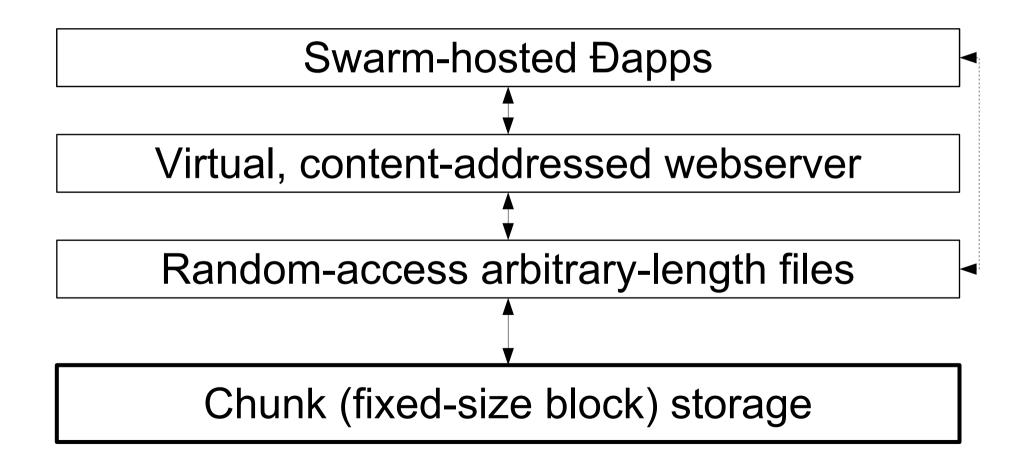
But:

Downloads start slowly (high latency)
No incentive to provide content: "seeding"



swarm: Basic architecture

Well-separated layers connected by simple APIs:



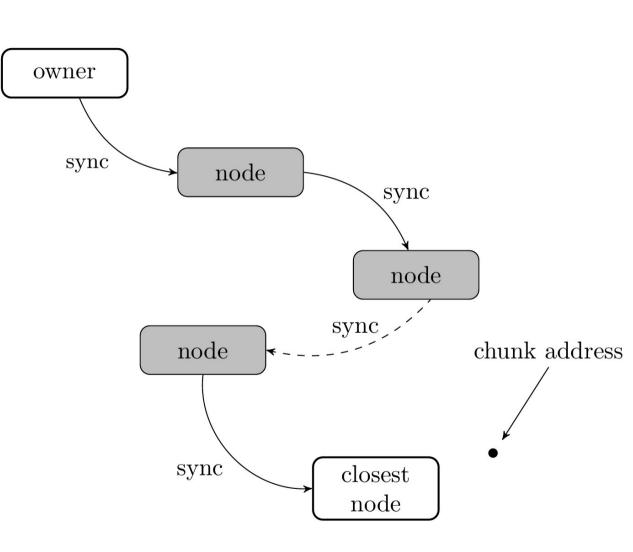
A (very quick) introduction to Swarm

1. Get data into the swarm

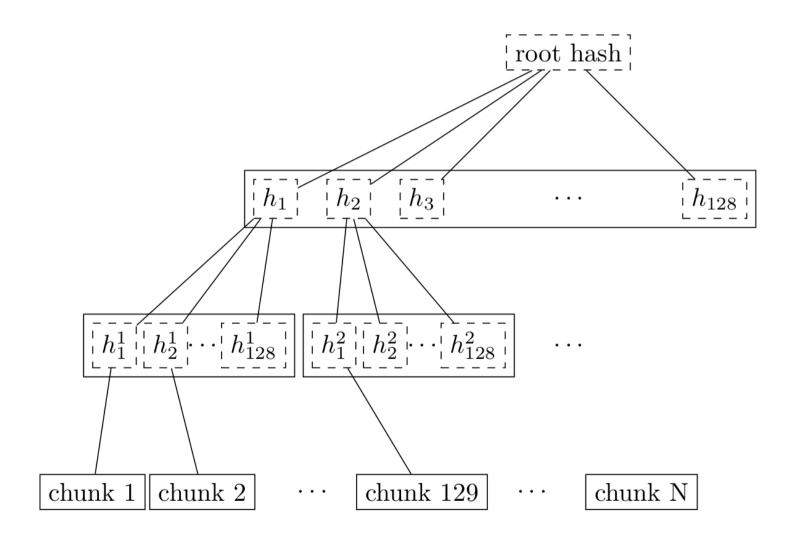
A (very quick) introduction to Swarm

 Data is chopped up into chunks.

- Chunks are forwarded nodeto-node (sync)
- Chunks end up with node whose address is closest to chunk hash



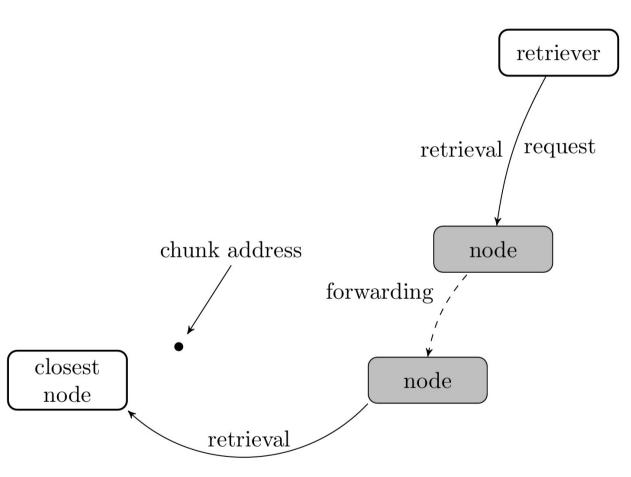
Ordinary Swarm Chunk Merkle Tree



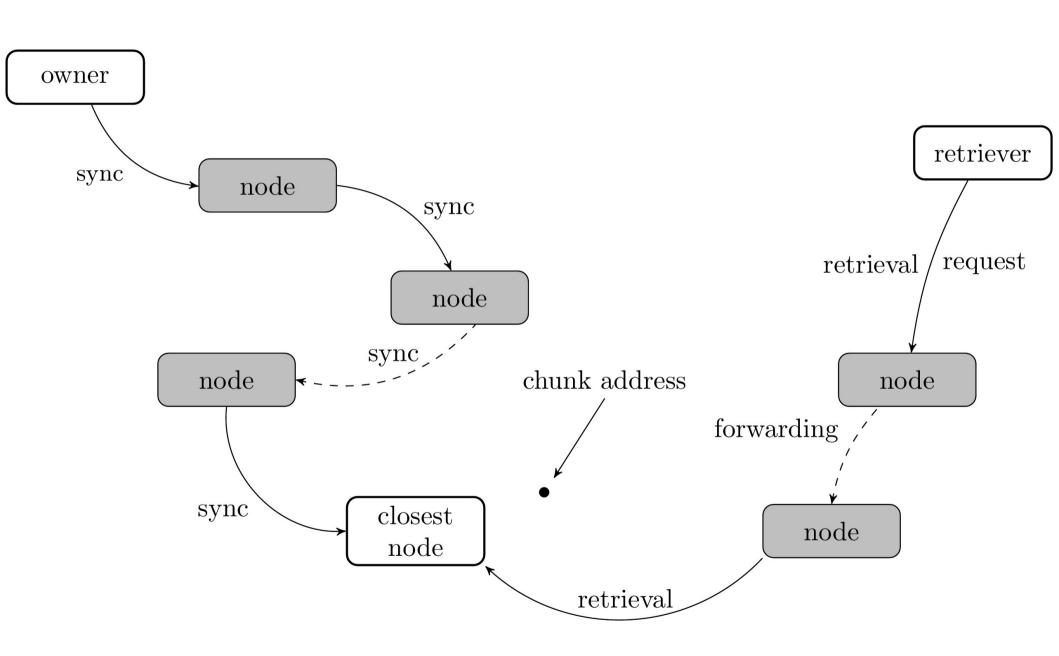
A (very quick) introduction to Swarm

2. Get data out of the swarm

A (very quick) introduction to Swarm



- Retriever makes a request to a closer connected node
- Nodes pass on requests
- Forwarding ends when chunk is found. Chunk is passed back.



SWAP • SWEAR • SWINDLE

incentivisation in SWARM

Swarm Incentive System

Bandwidth

- accounting for bandwidth used in the p2p setting
- compensating nodes based on the bandwidth they provide

Storage

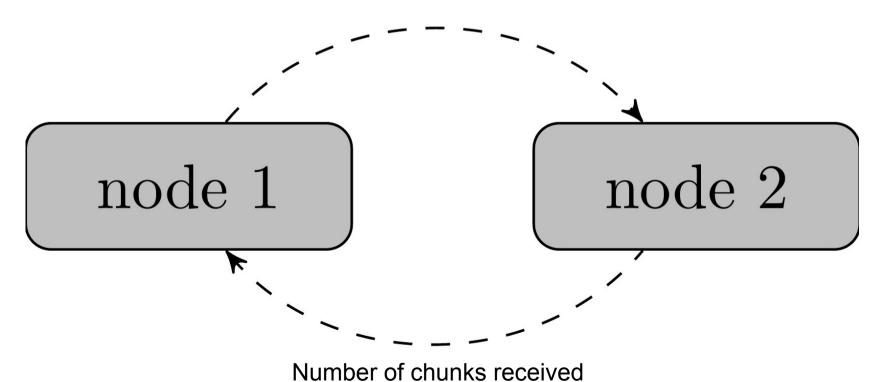
- allow for long-term storage of data in the swarm
- provide proper compensation to nodes for storing data

Swarm Incentive System

Bandwidth

Bandwidth accounting is per-peer

Number of chunks supplied



SWAP – Swarm Accounting Protocol

SWAP – Swarm Accounting Protocol

- Keeps track of number of chunks provided/received per peer
- Can trade chunk-for-chunk or chunk-forpayment
- Payments are made using the swarm chequebook contract on the blockchain

(cheques are cumulative: you only ever have to cash the last one, thus saving transaction costs)

SWAP – Swarm Accounting Protocol

Big picture:

- If you download a lot of content, you pay your peers for providing it.
- If you host popular content, you will earn fees from your peers for making the content available.
- Swarm is auto-scaling.

-interplay of routing protocol and per-chunk payment between peers means that popular content will be widely distributed thereby increasing available bandwidth while decreasing latency

Swarm Incentive System

Storage

The Problem:

I want to deploy my content only once: "upload and disappear".

I want to make sure the content remains available years into the future even if it is not popular content.

Solution:

Pay certain nodes to keep your data.

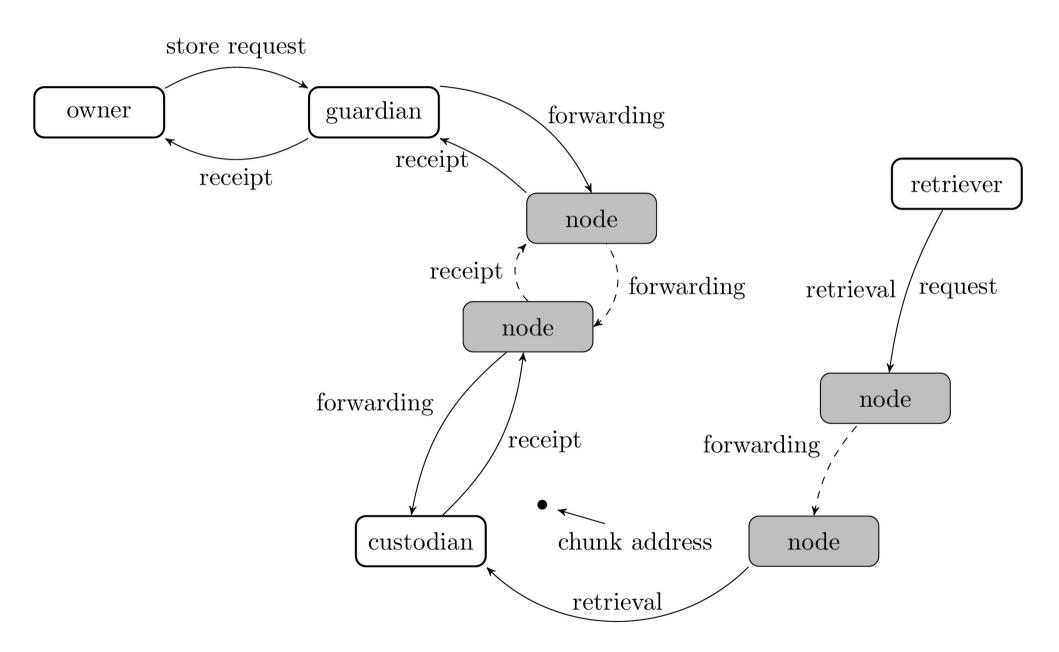
- -Nodes that sell such promises-to-store must have a deposit locked on the blockchain.
- -Nodes that loose content, loose their deposit.

Swear and Swindle

SWEAR

- Nodes register with the SWEAR contract and pay a deposit.
- Registered nodes can sell receipts for chunks received.
- Receipts are promises that the data remains available in the swarm.
- "Upload and Disappear" made possible by the system of 'guardians'

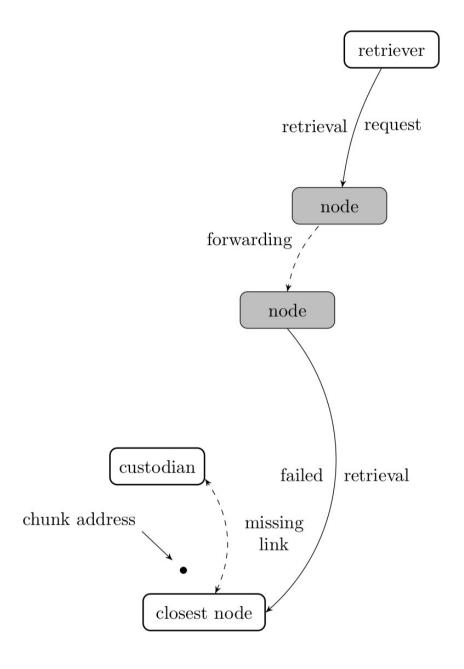
Storing content in the swarm:



What if the data cannot be found?

Example:

Chunk is not actually 'lost' - It is still in the swarm, but lookup fails because chunk never reached the closest node.

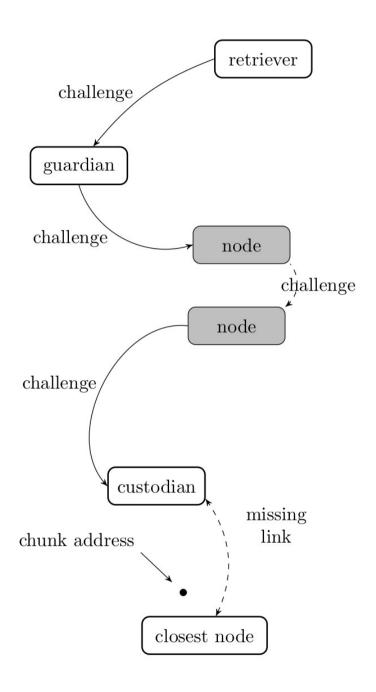




SWINDLE – Secured with Insurance Deposit Litigation and Escrow

SWINDLE

- Issue 'challenges' to the guardian to show proofof-custody of the chunk shown in the receipt.
- Guardian can defend themselves by showing proof-of-custody or guardian will forward a challenge to the next node.
- Chain of receipts ends up with either
 - 1) A node storing the chunk (custodian)
 - 2) A node that should have the chunk but lost it.



- → Retriever challenges guardian
- → Guardian challenges the node that it bought a receipt from.
- → Nodes forward challenges until the custodian is found.

Results of Litigation

- 1)The Custodian is found; the missing link is identified; the swarm is repaired
- 2)The Chunk is indeed lost and the offending node is punished (loss of deposit)

Dealing with Data Loss


Preparing your data with Erasure Codes

Idea: When preparing your file for the swarm – i.e. when generating the swarm chunk merkle tree – generate extra 'redundancy chunks' so that all data can be recovered even if individual chunks are lost.

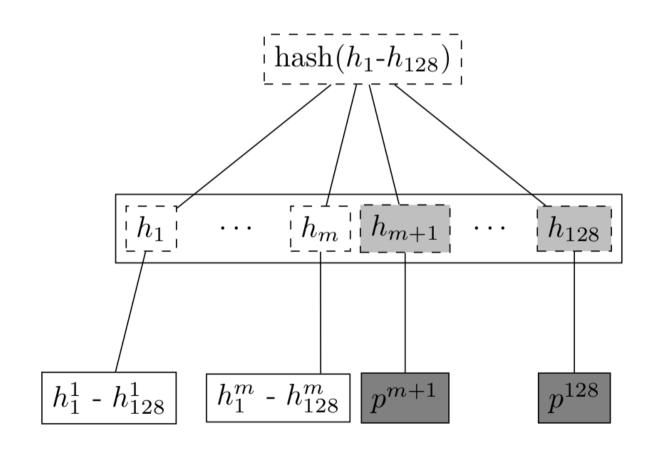
Benefits:

- Owner can set their own redundancy parameters
- Swarm can repair itself following data loss

Ordinary Swarm Chunk Merkle Tree



Adding Parity Chunks via Erasure Coding

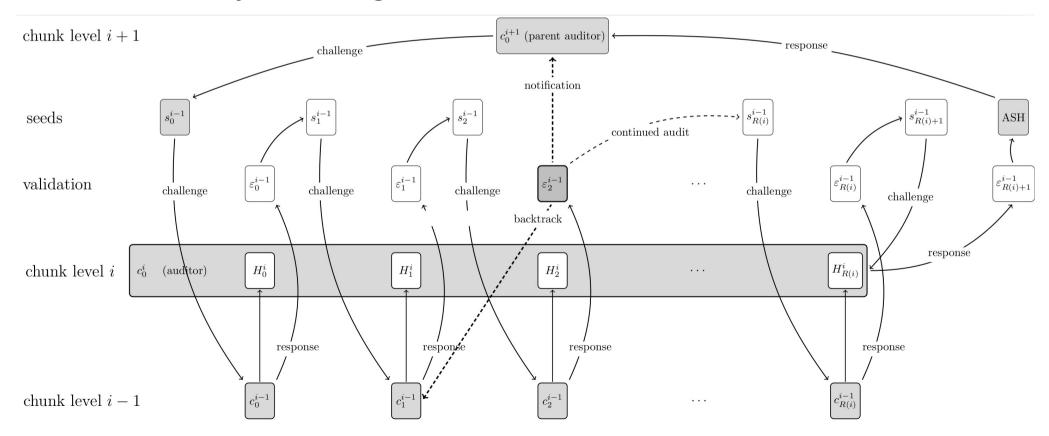


Potential Benefits:

- All chunks in the tree are equally important for retrieval.
- Any node can repair swarm if data loss is discovered.
- Requesting all chunks (data + parity) can greatly reduce latency. This could lead to more responsive dapps.

- But Erasure coding is not enough, especially for large data sets you have to be able to monitor and repair.
- Swarm includes an audit system able to identify missing chunks.

- But Erasure coding is not enough, especially for large data sets you have to be able to monitor and repair.
- Swarm includes an audit system able to identify missing chunks.



- But Erasure coding is not enough, especially for large data sets you have to be able to monitor and repair.
- Swarm includes an audit system able to identify missing chunks.
- The same auditing system is used as a condition to periodically release payments for long-term storage agreements.

Idea: "each new payment requires a proof (audit) that the data is really still available"


SWAP • SWEAR • SWINDLE

The Web3 Experience



swarm: Basic architecture

Well-separated layers connected by simple APIs:





swarm: Web3 user experience

- Familiar: hypertext with multimedia in a browser
 - Interactive, responsive, intuitive
- Personalization and identity management
 - Selectable personae, identities
 - Part of browser, not application
- Legal and financial interactions
 - Binding agreements
 - Payment with provable receipts
 - Rate-limits, confirmations with passwords, etc.



Swarm: Dapp mechanics

- Current root hash registered on block chain
- Most static and dynamic data in Swarm
- Global state changes on block chain
- Local state changes stored locally
 - Optionally backed up in swarm and/or block chain
- Business logic gets executed locally
 - But verified globally by means of Ethereum

Web3 experience

What's next? (Roadmap)